

#### Naloxone Intranasal Administration in the Pre-hospital Setting – First Responder Program





#### A Joint Project of the Wisconsin EMS Advisory Board and the Wisconsin EMS Office

**2014 EMR Naloxone Presentation** 



### Decrease in Needles = Decreases in Risk

- The Centers for Disease Control and Prevention (CDC) estimates 600,000 percutaneous injuries occur each year involving contaminated sharps in the United States.
- Technological developments can increase protection.
- Education and training are the keys to a positive resolution.



### Intranasal Medication Administration

• Intranasal medication administration offers a "Needleless" solution to drug delivery.



### Intranasal Administration: Basic Concepts

- The intranasal delivery route has several advantages:
  - It's easy and convenient.
  - The nose is a very easy access point for medication delivery (even easier than the arm, especially in winter).
  - No shots are needed.
  - It is painless.
  - It eliminates any risk of a needle stick *to you, the medical provider*.



## Naloxone (Narcan)

- Pure opiate antagonist –reverses respiratory & central nervous system (CNS) depression
- High lipid solubility so rapidly enters CNS
- Roughly \$10-\$30 per 2 mg
- Long shelf life: 18-24 months





# **Naloxone Complications**

- Patient withdrawal:
  - Agitation
  - Vomiting
- Patient Combativeness
- Rare: Less than 1% of the time
  - Seizures
  - Pulmonary edema
    - <1 % complicated by non-cardiogenic pulmonary edema 95 % of cases occur at onset of OD
  - Arrhythmias



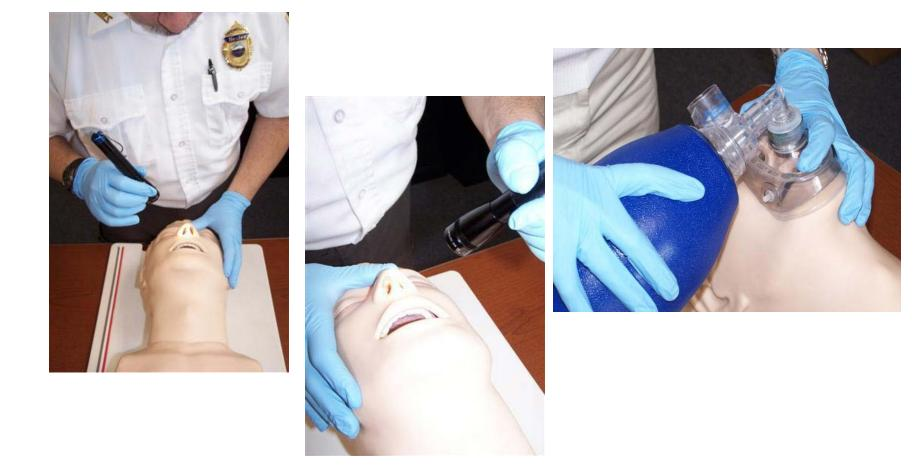
#### Patient Does Not Need to be Breathing for IN Administration







#### **IN Administration**



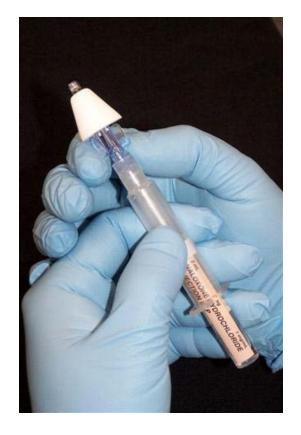
**DPH/EMS** Program

#### Wisconsin Department of Health Services









Wisconsin Department of Health Services



#### **IN Administration**







#### **IN Administration**





- Inclusion Criteria:
  - Suspected narcotic or opiate overdose, with at least one of the following:
    - History of overdose provided by bystanders
    - Paraphernalia consistent with opiate/narcotic use
    - Medical history consistent with opiate/narcotic use
    - Respiratory depression with pinpoint pupils
  - Blood glucose level >60 mg/dl. If blood glucose < 60 mg/dl, treat low glucose first.
  - Patients age >8
  - Alteration of consciousness (defined as P or U on the AVPU scale)
  - Respiratory rate <8



- Exclusion Criteria:
  - Documented allergy to naloxone
  - Alteration of consciousness or respiratory depression of presumed traumatic etiology
  - Epistaxis, nasal trauma or nasal mucosal abnormality for IN administration.



- Procedure (based upon local packaging)
  - Ensure all BLS assessments and procedures are being adequately delivered.
  - Check blood glucose to assure a reading of greater than 60mg/dl.
  - Verify that inclusion and exclusion criteria support administration.



- Procedure (cont.)
  - Pre-filled syringe
    - Un-package and remove prefilled syringe
    - Remove the pop-off caps and screw together
    - Withdraw 0.4 mg 0.5 mg of the naloxone using the 1 cc luer lock syringe
    - Remove needle from 1 cc luer lock syringe
  - Vial
    - Confirm the medication
    - Remove top from the naloxone and clean the rubber top with an alcohol pad
    - Draw equal amount of air into syringe as you want to administer
    - Inject air into vial and withdraw medication to appropriate amount
    - Remove needle from 1 cc syringe







# The Pilot IN Protocol

- Procedure (cont.)
  - Once medication is drawn into 1 cc syringe:
    - Attach mucosal atomizer device to the 1 cc luer lock syringe
    - Insert atomizer until flush with external nare
    - Depress plunger rapidly to ensure delivery of 0.4 mg 0.5 mg of syringe contents
    - Remove syringe and atomizer from the patient's nare
    - Dispose of syringe and atomizer in approved receptacle
    - Monitor patient respirations and mental status for signs of improvement and/or deterioration
    - If no improvement after five minutes and/or deterioration in the patient's respiratory status is noted, repeat procedure using the other nare. This procedure can be continued until a max dose of 2 mg has been administered.



### Understanding IN delivery: Definitions

- First pass metabolism
- Nose brain pathway
- Lipophilicity
- Bioavailability



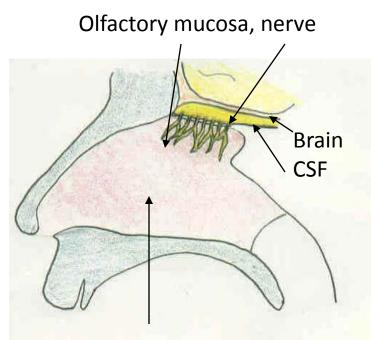
## First pass metabolism

- Molecules absorbed through the stomach, including all oral medications, enter the "portal circulation" and are transported to the liver.
- Liver enzymes then break down most of these drug molecules and only a small fraction enter the body's circulation as active drug.
- This process is called "First Pass Metabolism."
- Nasally delivered medications avoid the digestive system so do not suffer first pass metabolism.



### Nose brain pathway

- The olfactory mucosa (smelling area in nose) is in direct contact with the brain and cerebrospinal fluid (CSF).
- Medications absorbed across the olfactory mucosa directly enter the CSF.
- This area is termed the nose brain pathway and offers a rapid, direct route for drug delivery to the brain.



Highly vascular nasal mucosa



## Bioavailability

- How much of the administered medication actually ends up in the blood stream?
  - IV medications are 100% bioavailable.
  - Most oral medications are about 5 to 10 percent bioavailable due to destruction in the GI tract and liver.
  - Nasal medications vary, but nasal Naloxone approaches 100 percent, the same as when given intravenously.



#### Intranasal Medication Administration

- Not all drugs can be delivered via the nasal mucosa.
- Factors affecting administration
  - Medication characteristics
  - Medication volume and concentration
  - Nasal mucosal characteristics
  - Delivery system characteristics
    - Mucosal surface area coverage
    - Medication particle size



#### **Intranasal Medication Delivery**

- Medication Characteristics:
  - Drug characteristics that affect effectiveness via the nasal mucosa include
    - Molecular size
    - pH
    - Drug concentration
    - Properties of the solution the drug is solubilized within



#### Intranasal Medication Administration: Factors Affecting Effectiveness

- Volume and concentration
  - Too large a volume or too weak a concentration may lead to failure because the drug cannot be absorbed in high enough quantity to be effective.
  - Volumes over 1 ml per nostril are too large and may result in runoff out of the nostril.
    - 1/3 to 1/2 ml per nare is *ideal* in an adult.



#### Intranasal Medication Administration: Factors Affecting Effectiveness

- Nasal mucosal characteristics
  - If there is something wrong with the nasal mucosa, it may not absorb medications effectively.
  - Examples:
    - Vasoconstrictors, such as cocaine, prevent absorption.
    - Bloody nose, nasal congestion, mucous discharge all prevent mucosal contact of drug.
    - Destruction of nasal mucosa from surgery or past cocaine abuse no mucosa to absorb the drug.



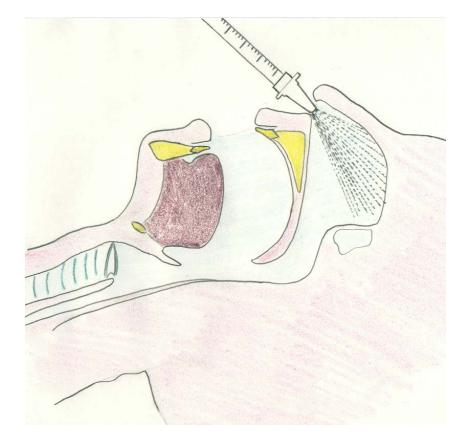
#### Intranasal Medication Administration: Factors Affecting Bioavailability

- Delivery system characteristics:
  - Nasal mucosal surface area coverage:
    - Larger surface area delivery = higher amount absorbed.
  - Particle size:
    - Particle size 10-50 microns adheres best to the nasal mucosa.
      - This is what the atomizer expells
    - Smaller particles (nebulized) pass on to the lungs.
    - Larger particles form droplets and run-out of the nose.



#### **Particle Size**

- Compared to drops, atomized medication results in:
  - Larger surface area of coverage.
  - Smaller liquid particle size, allowing thin layer to cover mucosa.
  - Less run-off out the nasal cavity.





#### **Intranasal Medication Administration**

- Nasal drug delivery is convenient and easy, but it may not always be effective.
- Nasal drug delivery cannot completely replace the need for injections.
- Being aware of the limitations and using the correct equipment and drug concentrations will assist you in predicting times when nasal drug delivery may not be effective.



# Intranasal (IN) Naloxone

- Background
  - Absorption of IN naloxone is almost as fast as IV in both animal and human models:
    - Hussain, A.A., *Mechanism of nasal absorption of drugs*. Prog Clin Biol Res, 1989. **292**: p. 261-272.
    - Loimer N., Hofmann P., Chaudhry H.R. (1994). Nasal administration of naloxone is as effective as the intravenous route in opiate addicts. The International Journal of the Addictions; 29:6.



# Intranasal (IN) Naloxone

- Atomized spray of medications show much better absorption via the IN route:
  - Bryant, M.L., et al., *Comparison of the clearance of radiolabelled nose drops and nasal spray as mucosally delivered vaccine*. Nucl Med Commun, 1999. **20**(2): p. 171-4.
  - Daley-Yates, P.T. and R.C. Baker, *Systemic bioavailability of fluticasone propionate administered as nasal drops and aqueous nasal spray formulations*. Br J Clin Pharmacol, 2001. **51**(1): p. 103-5



#### "Intranasal Administration of Naloxone by Paramedics"

- Prospective clinical trial
- Preliminary study February, 2001
  - Barton et al, *Prehosp Emer Care* 2002
  - <u>http://www.ihra.net/files/2010/08/23/Barton</u> -<u>Intranasal Administration of Naloxone.pdf</u>
- Final study completed
  - Barton et al, J Emerg Med 2005
  - Kelly et al, Med J Aust 2005 (a study in Australia)
  - <u>https://www.mja.com.au/journal/2005/182/1/randomised-trial-intranasal-versus-intramuscular-naloxone-prehospital-treatment</u>
- Study design:
  - Required all patients to get an IV and IV naloxone (standard care) however nasal naloxone was administered first and if the patient awoke prior to IV therapy they could stop.



# Pre-hospital IN Naloxone

#### Results

- 43/52 (83%) = Responded to IN Naloxone
  - Median time to awaken from drug delivery = **3 min**
  - Median time from first contact = **8 min**
- 9/52 (17%) = Did not respond to IN Naloxone
  - Fourpatients noted to have "epistaxis," "trauma," or "septal abnormality"
  - Note: no one waited for them to respond. Once an IV was started they got IV naloxone, so some cases were given IV naloxone before the nasal drug could absorb.



# Pre-hospital IN Naloxone

- Conclusions
  - IN naloxone is effective:
    - 83 % response in the field
    - Potentially higher if one waits a few minutes for its effect prior to giving IV naloxone
  - Inexpensive device
    - Syringe driven atomizer
  - May decrease pre-hospital blood exposures
    - 29 % of patients did not need an IV in the field (woke up before one could be started)



# Pre-hospital IN Naloxone

- Take away lessons for nasal naloxone:
  - Dose and volume higher concentration preferred so use 1 mg/ml IV solution.
  - Delivery immediately on decision to treat, inject naloxone into nose with atomizer. Then begin standard care.
  - Successful awakening eliminates the need for any IV or further ALS care.
  - Awakening is gradual-patient doesn't jump off the bed, but adequate respiratory efforts occur as fast or faster than IV naloxone due to no delays with IV start.
  - Not 100 percent effective all the time



# What if initial intranasal Naloxone does not work?

- 1) Continue ABCs to support breathing and circulation.
- 2) Administer additional Naloxone per protocol.
- 3) Consider other causes for respiratory depression/coma AEIOU-TIPS.

	AEIOU		TIPS
А	Alcohol	т	Trauma
E	Epilepsy	1	Insulin
1	Infection	Р	Poisoning
0	Overdose	S	Stroke
U	Uremia		



### Give the Initial IN Dose Time to Work

- 0.5 mg can usually correct respiratory concerns in a large person.
- Give the drug three to five minutes to work before additional doses are given.



#### Conclusions

- Drugs can be given IN:
  - Rapid
  - Safe to patient and provider
  - Immediate access
  - Can be given to almost anyone
    - Exception = Nasal mucosal abnormalities



#### Conclusions

The purpose of this medication is **NOT** to wake someone up. The purpose of this medication is to increase their spontaneous respiratory effort.

- Intranasal drug delivery is a "needleless" system.
- Reduce bloodborne exposure risks:
  - HIV
  - Hepatitis B, C



### Questions?

Dr Charles E. Cady, MD - State of Wisconsin Medical Director <u>cecady@mcw.edu</u>

Frederick T. Hornby II – Training Coordinator, Wisconsin EMS Office frederick.hornby@wisconsin.gov

Jerry Biggart - EMS Advisory Board Chair

axswngr@att.net

Mark Frederickson - EMS Advisory Board Vice Chair

mark@goldcross.org



#### **Resources and References**

- <u>www.intranasal.net</u>
- <u>http://www.ihra.net/files/2010/08/23/Barton-Intranasal\_Administration\_of\_Naloxone.pdf</u>
- <u>https://www.mja.com.au/journal/2005/182/1/randomised-trial-intranasal-versus-intramuscular-naloxone-prehospital-treatment</u>
- Hussain, A.A., *Mechanism of nasal absorption of drugs*. Prog Clin Biol Res, 1989. 292: p. 261-272.
- Loimer N., Hofmann P., Chaudhry H.R. (1994). Nasal administration of naloxone is as effective as the intravenous route in opiate addicts. The International Journal of the Addictions; 29:6.
- Hussain, A.A., *Mechanism of nasal absorption of drugs*. Prog Clin Biol Res, 1989. 292: p. 261-272.
- Bryant, M.L., et al., *Comparison of the clearance of radiolabelled nose drops and nasal spray as mucosally delivered vaccine*. Nucl Med Commun, 1999. **20**(2): p. 171-4.
- Daley-Yates, P.T. and R.C. Baker, *Systemic bioavailability of fluticasone propionate administered as nasal drops and aqueous nasal spray formulations.* Br J Clin Pharmacol, 2001. **51**(1): p. 103-5